


Notes :-Do not scale from this drawing .

All dimensions to be checked on site prior to the commencement of works.

All work & drainage to be to the entire satisfaction of the local authority, statutory undertakings & in accordance with the current building regulations.

Any drains passing under building to be exposed & encased in 150mm conc.

All structural timber is to be stress graded



Chartered Architects & Interior Designers

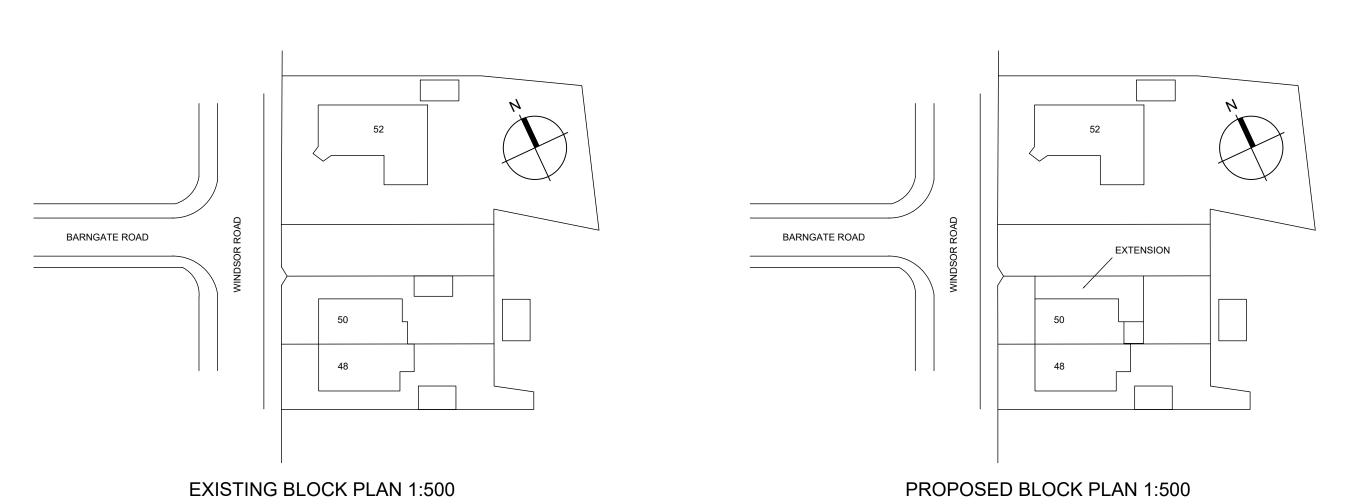
1 Cranleigh Avenue Stockport SK4 3 PZ

Tel: 07581 056 056

50 WINDSOR ROAD GATLEY STOCKPORT

LOCATION PLAN

Project Manager/ Checked	Drawn By		Scale	Date	
			1:1250 @ A	3 0223	
Arch./Des.	Drawing Number	F01	/WR/05	,	Re



Site Plan 1:500

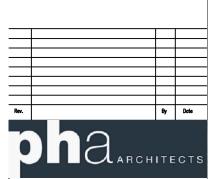
Notes :-Do not scale from this drawing .

All dimensions to be checked on site prior to the commencement of works.

All work & drainage to be to the entire satisfaction of the local authority, statutory undertakings & in accordance with the current building regulations.

Any drains passing under building to be exposed & encased in 150mm conc.

All structural timber is to be stress graded



Chartered Architects & Interior Designers

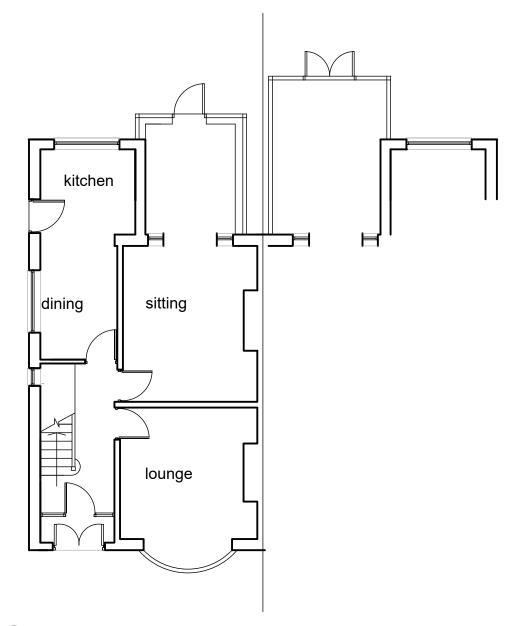
1 Cranleigh Avenue Stockport SK4 3 PZ

Tel: 07581 056 056

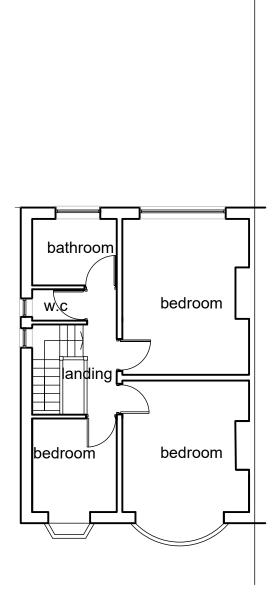
50 WINDSOR ROAD GATLEY STOCKPORT

EXISTING AND PROPOSED BLOCK F

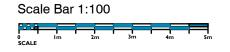
| Project Manager/ | Drawn By | Scale | 1:500 @ A3 | 0223 |
| Arch/Des. | Drawing | Rev. A



Ground Floor Plan



First Floor Plan



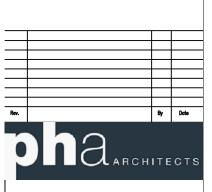
Notes :-Do not scale from this drawing .

All dimensions to be checked on site prior to the commencement of works

All work & drainage to be to the entire satisfaction of the local authority, statutory undertakings & in accordance with the current building regulations.

Any drains passing under building to be exposed & encased in 150mm conc.

All structural timber is to be stress graded



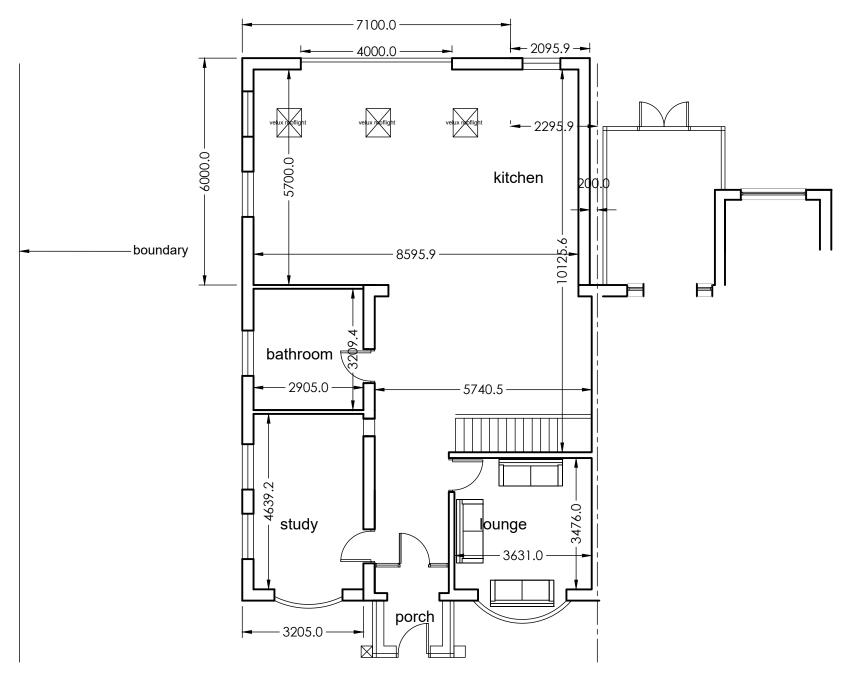
Chartered Architects & Interior Designers

1 Cranleigh Avenue Stockport SK4 3 PZ

Tel: 07581 056 056

50 WINDSOR ROAD GATLEY STOCKPORT

EXISTING PLANS



Ground Floor Plan

Notes :-Do not scale from this drawing .

All dimensions to be checked on site prior to the commencement of works.

All work & drainage to be to the entire satisfaction of the local authority, statutory undertakings & in accordance with the current building regulations.

Any drains passing under building to be exposed & encased in 150mm conc.

All structural timber is to be stress graded



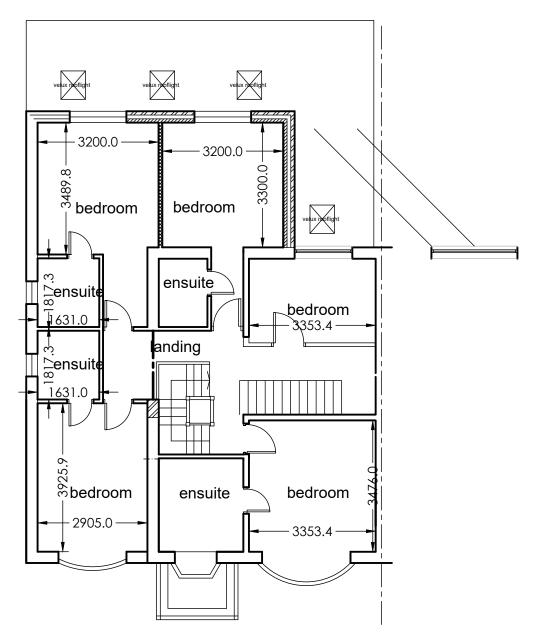
Tel: 07581 056 056

50 WINDSOR ROAD GATLEY STOCKPORT

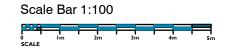
PROPOSED PLANS

1:100 @ A3 | 0223

Drawing F01/WR/03



First Floor Plan



Notes :-

Do not scale from this drawing .

All dimensions to be checked on site prior to the commencement of works.

All work & drainage to be to the entire satisfaction of the local authority, statutory undertakings & in accordance with the current building regulations.

Any drains passing under building to be exposed & encased in 150mm conc.

All structural timber is to be stress graded



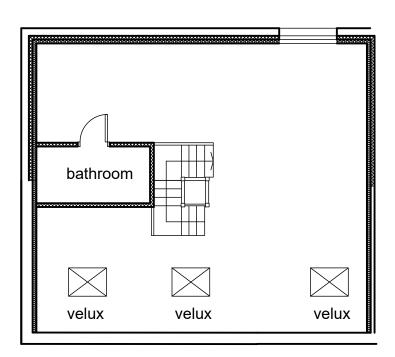
Tel: 07581 056 056

50 WINDSOR ROAD GATLEY STOCKPORT


PROPOSED FIRST FLOOR

Drawing Humber F01/WR/09

1:100 @ A3 | 1023



Attic Floor Plan



Scale Bar 1:100

Im 2m 3m 4m 5m

Notes :-

Do not scale from this drawing .

All dimensions to be checked on site prior to the commencement of works.

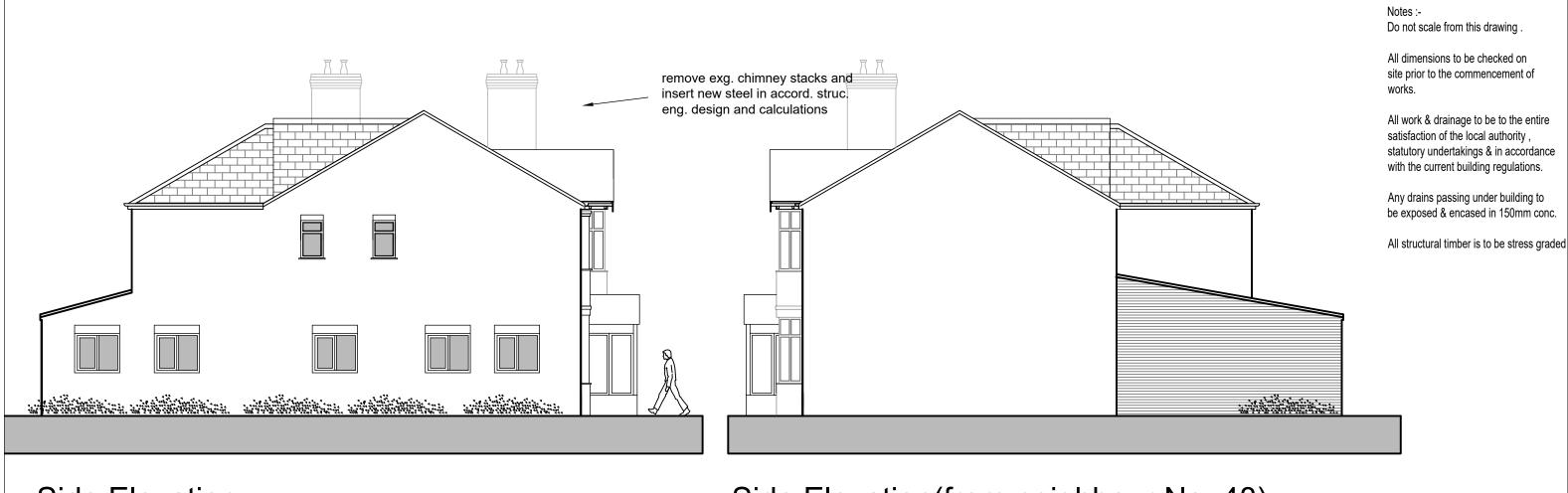
All work & drainage to be to the entire satisfaction of the local authority, statutory undertakings & in accordance with the current building regulations.

Any drains passing under building to be exposed & encased in 150mm conc.

All structural timber is to be stress graded







EXTERNAL DECORATION

General:

Side Elevation

Rear Elevation

2295.9

Side Elevation(from neighbour No. 48)

Generally prepare all surfaces. Preparation of Existing:-Remove all loose & flaking paint etc. Rub down, fill & make good to all surfaces, thoroughly clean off, knot stop & prime as necessary. All woodwork including windows, doors, fascia soffit boarding, gates etc. To receive primer undercoat & gloss to give even colour (colour to be brilliant white gloss) knot stop & prime all new woodwork. All metalwork including railings handrails balusters etc t receive lead primer, undercoat & gloss to give even colour. Colour to be black gloss.

Front Elevation



Number F01/WR/04

EXTERNAL FINISHES

Where appropriate the design, construction & materials used to be generally in keeping with the surrounding area

Through coloured smooth finish conc interlocking pantiles

Brick on edge verge to match existing brick details.

Overhanging eaves

Overhanging soffit

White colour .round Section PVC gutters & fall pipes. white colour waste pipes were exposed.

Lintols:-

Render over catnic lintols and form drip

Side hung timber casement upvc timber windows to be white colour to match exg.

Patio Windows:-

UPVC Finish bi-folding doors.

Rendered walls for painting.

Yorkstone patio and steps laid in random pattern